GROWING MINDS PRIZE BOOK Junior Arts & Crafts, Ag Products, & Horticulture



Cover by Ella Wilson - Heritage Christian School

COMPETE AT THE LEX SEPTEMBER 17-25, 2022

Junior Arts & Crafts, Ag Products, & Horticulture Table of Contents

JUNIOR ARTS AND CRAFTS DEPARTMENT	3
Pre- School Classes	7
Elementry School Classes	9
Senior Kindergarten	10
Grade One	11
Grade Two	13
Grade Three	15
Grade Four	17
Grade Five	20
Grade Six	22
Grade Seven	24
Grade Eight	26
Secondary School Classes: Junior Grades (9/10)	
Secondary School Classes: Senior Grades (11/12)	
Junior Horticulture Department	34
Junior Agricultural Products Department	37
Junior Vegetables - Division 98	
Crazy Veggies - Division 99	39
Bee Poster Special	40
Junior Ambassador Competition	41
Senior Ambassador Competition	42
Children's Rabbit Show	43
RCMP Musical Ride Coloring Page	44

BE SURE TO CHECK THE END OF THE JUNIOR ARTS PRIZE BOOK FOR MORE CLASSES

JUNIOR HORTICULTURE DEPARTMENT, JUNIOR AG PRODUCT DEPARTMENT, BEE POSTER SPECIAL, AMBASSADOR COMPETITION, & CHILDREN'S RABBIT SHOW

STARTING ON PAGE 33

LINDSAY EXHIBITION

EXHIBIT # JK.5
PROJECT Crayon Picture of
my family

STUDENT# LF.007

NAME Joseph Moore

SCHOOL Leslie Frast

Blewett Printing, 44 Colborne St. E., Lindsoy ON T. 705 324.4931 F. 705 324.8398

Junior Arts and Junior Flowers Sample Tag

LINDSAY EXHIBITION

ехнівіт # <u>9801</u>
PROJECT Beets - Round -5
GRADE4
STUDENT# ALOII
NAME Alice Day
SCHOOL Alexandra Public School
Blewett Printing, 44 Colborne St. E., Lindsoy ON T. 705 324.4931 E. 705 324.8398

Junior Vegetables Sample Tag

Presents

Lindsay Agricultural Society The 2022 Lindsay Exhibition

President: Dr. Lois Batty 1st Vice President: Bev Fisher 2nd Vice President: Jack Kyle Secretary/Treasurer: Evan Craft

STAFF

General Manager: Harry Stoddart Finance Administrator: Shelley Solomon Project Manager: Shanice Sproule Campgrounds Manager: Mari Bryans Events Coordinator: Maddie Carey Groundskeeper: Matthew Searles

CONTACT US

Lindsay Exhibition P.O. Box 752, 354 Angeline Street South Lindsay, Ontario K9V 4W9 Phone (705) 324–5551 Fax (705) 324–8111 Email: fair@lindsayex.com Website: <u>www.lindsayex.com</u>

JUNIOR ARTS AND CRAFTS DEPARTMENT

Cover by: Ella Wilson Heritage Christian School (2021 Winner)

COMMITTEE: Chairperson Garry Schubert; Tracy Ashton, Suzanne Barker, Jannah Britton, Joanne Dingle, Marg Dyck, Sandra Falconer, Tarina Koty, Emily McReelis, Kim Schoenmakers, Holly Smith, Connie Starr.

RULES AND REGULATIONS

- 1. **Entries** may be made by any student at the Elementary or Secondary School level. Exhibitors may make only **one** entry in any one class.
- 2. Students registered in an Elementary or Secondary School in the City of Kawartha Lakes can enter exhibits through the school attended OR enter online through AssistExpo at <u>www.assistexpo.ca/lindsayex</u>. Teachers/school coordinators are able to create multiple student entries using one login for AssistExpo. For assistance making entries, please call the LEX office. If a child is already entered through the school, please do not also enter them through AssistExpo. Students who are in pre-school, home schooled, and any other students residing in the City of Kawartha Lakes who are not entering through a school can enter online or at the LEX office. *Students should only enter once*
- X3. DEADLINE for registration of intent to enter Wednesday, September 14, 2022. Completed entry forms may be faxed (705-324-8111), dropped off during regular LEX office hours (8:30 am 4:30 pm), or submitted online through AssistExpo <u>www.assistexpo.ca/lindsayex</u>.
- 4. Entry Tags must be filled in legibly with all required information.
- 5. ALL student Arts & Crafts Exhibits must be delivered to the Commonwell Exhibition Building on Monday, September 19 between 3:00 pm and 8:00 pm. Judging begins on Tuesday at 9:00 am.
- 6. Large school displays to be set up between 4:00 pm and 7:00 pm on Tuesday, September 20.
- 7. Entry forms will be forwarded to each school. Additional forms and/or tags are available at the LEX office.
- 8. ALL flower, vegetable and farm produce exhibits must be delivered to the Commonwell Exhibition Building on Tuesday, September 20 between 3:00 pm and 7:45 pm. <u>Judging begins Tuesday at</u> 8:00 pm.
- 9. Exhibits MUST BE THE WORK OF THE EXHIBITOR and made SINCE the previous fair.
- 10. NOTE: Articles should be entered according to the grade the student was in when the project was completed. No entry may be made in a grade higher than the student is currently in. ARTICLES COMPLETED IN JULY & AUGUST ARE TO BE CONSIDERED PART OF THE GRADE THE STUDENT WILL BE ENTERING IN SEPTEMBER.
- 11. The Lindsay Exhibition reserves the right to open all entry tags AFTER JUDGING HAS BEEN COMPLETED.
- 12. For all printing, writing, projects & assignments done in class, each teacher is to <u>limit the number</u> of entries to <u>5</u>.
- 13. Unless specified to be computer generated, ALL ITEMS ARE TO BE HAND DONE BY ENTRANTS, INCLUDING TEXT AND LABELS. Sample exhibit tags are available on page 1.
- 14. While the committee will take every possible precaution to secure the safety of the articles sent to the LEX, the owners themselves must take the risk of exhibiting. Should any article be accidentally damaged, lost or stolen, the Committee will give all the assistance in their power towards its recovery but will not make any payment for the value thereof.

- 15. Prize money will be distributed at the schools. If your money is not received by November 1, please advise the LEX office. Prize cheques for pre-school, home school, and any other students residing in Kawartha Lakes will be mailed.
- 16. The judges reserve the right to withhold a prize if the exhibit is deemed unworthy.
- 17. The LEX competitions will be held according to the latest **COVID-19 Event Protocol** approved by the HKPR Health Unit. All then-current COVID-19 health and safety protocols will be in place and all participants, including but not limited to exhibitors, officials, and volunteers will be expected to adhere to the restrictions at all times. Anyone who fails to adhere to the restrictions will be asked to leave the LEX Grounds and will forfeit any prize money earned.
- 18. Exhibits may be picked up on Monday, September 26 between 10:00 am and 7:00 pm. Due to space restrictions in our multi use facility, unclaimed items will be disposed of after 4:00 pm on Tuesday, September 27.

PRIZE MONEY					
Pre-School - Grade 3	1st - \$5	2nd - \$4	3rd - \$3	4th - \$2	5th - \$1
Grade 4 - Grade 6	1st - \$6	2nd - \$5	3rd - \$4	4th - \$3	5th - \$2
Grade 7 and up	1st - \$8	2nd - \$6	3rd - \$5	4th - \$3	5th - \$2

HELPFUL HINTS

- 1. **How do I choose my projects?** Projects may be chosen from the entry list available from your school, at the Exhibition Office or at <u>www.lindsayex.com</u>. Avoid disqualification by paying close attention to size requirements and computer use restrictions.
- 2. **How will my project be judged?** Projects are judged on neatness, creativity, and following the directions. Make sure you check the size limits and type of materials required from the entry list. This must be your own work.
- 3. **How do l enter my project?** If you are attending a school in the City of the Kawartha Lakes tell your teacher you wish to enter your project. He or she will give you a student number and tag(s) that you should fill out, neatly and accurately. Pre-school and home-schooled students must register through the Exhibition Office.
- 4. How do I fill in my tags? Neatly print the exhibit number and name of the project from the entry list, your assigned student number, your full name, your grade and your school on the tag. (Your teacher may have stamped the name of the school on the tag). Securely fasten the tag to your project and fold up the name section on the bottom.
- 5. When do I bring in my project to the fair?

Bring school exhibits to the Commonwell Exhibition Building on MONDAY, September 19 between 3:00 pm and 8:00 pm. Judging begins on Tuesday, September 20, at 9 am.
Bring flower and vegetable exhibits to the Commonwell Exhibition Building on TUESDAY, September 20 between 3:00 pm and 7:45 pm. Judging begins at 8:00 pm. After 7:45 pm is too late.

- 6. If I have won a prize, when do I receive it? As soon as the prizes won by your school have been calculated, the money will be sent to your school and your school will give it to you. Be patient. This may take 2-4 weeks after the fair is over. Pre-school, home school, and prize cheques for any other student will be mailed in October. Cheques must be cashed by March 1, 2023. Any uncashed cheques will not be re-issued after this date.
- 7. When can I see my project after it has been judged? Due to COVID-19, the Commonwell Exhibition Building will be open subject to the current indoor gathering restrictions in September. For more information on when the building will be open to the public, please contact the LEX office or speak with your school representative.

WHAT DO JUDGES LOOK FOR?

Printing and Writing

Printing Grades 1 - 3:

- Paper size is correct
- Maximum of 18 cm x 23 cm with 2 cm border
- Not mounted
- Round letters are to be round
- Vertical lines must be straight and not slanted
- Letters are to be uniform height, spaced appropriately, and have proper shape

Writing Grades 4 - 8:

- Paper size is correct
- Not mounted
- Letters are to be uniform height, spaced appropriately and have proper shape
- Looped letters must be open (i.e. e, I, f, g, h, etc.)
- Dots on "i"s are to be dots, not circles
- "White out" not to be used

Baked Goods

General Appearance

- Pleasing Appearance
- Appealing colour and visual texture
- Appropriate size and shape

Internal Appearance and Texture

- Appropriate texture
- Tender, crisp, smooth, fluffy, flaky, creamy, chewy, or crunchy rather than greasy, sticky, rubbery, lumpy, tough or stringy
- Colour: even and appropriate, free from streaks of colour
- Appropriate aroma for baked goods
- Free from "off" odours

Wooden Products

Technical Qualities

- Joints
- Smoothness of finish
- Regularity or squareness

Artistic Qualities & Overall Appearance

- Finish
- Originality

General Crafts

General Appearance	Creative Design	Creative Colour	Creative Material	Craftsmanship
 Attracts attention with its colour and designs 	 Appealing Functional	Suits the designHarmonious	 Choice suited to use of the article Complements the 	 Shows knowledge and understanding of materials
 Accurate dimensions 			design	materials
 Work looks finished 				

• No computer use unless specified

PRE-SCHOOL CLASSES

Prizes: \$5 - \$4 - \$3 - \$2 - \$1

Classes:

PS.1. Egg Carton Caterpillar

- Created from six sections of an egg carton and decorated
- Attached securely on the lid of the egg carton

PS.2. Coloured Picture

- Colouring page provided on following page

PS.3. Play Dough Worm or Snake

- Decorated presented on disposable plate under 17 cm in diameter
- PS.4. Collection of Stickers
 - Stickers displayed on disposable plate under 17 cm in diameter

PS.5. Collection of Colourful Leaves on Paper

- Leaves to be glued and displayed on paper
- Maximum 31 cm x 46 cm
- **PS.6.** Octopus or Spider - Using styrofoam ball as the base
- PS.7. Four Hand Cut Shapes
 - Securely attached to a disposable plate under 17 cm in diameter

PS.8. Open Class

- Maximum 50 cm in any direction - NO LEGO



ELEMENTARY SCHOOL CLASSES

Junior Kindergarten

Prizes: \$5 - \$4 - \$3 - \$2 - \$1

Classes:

JK.1. Single Hand Tracing Made into Animal or Creature - On disposable plate - No larger than 17 cm JK.2. **Finger Painting** - Using primary colours only (red, blue, yellow) - Maximum 30 cm x 45 cm JK.3. **Bingo Dabber Stamp Design** - Maximum 22 cm x 28 cm JK.4. **Decorated Paper Plate Hat** - No larger than 30 cm in diameter **Crayon Picture of a Favourite Pet** JK.5. - Maximum 30 cm x 45 cm JK.6. **Collection of Related Items from Nature** - Displayed in a six-section egg carton - E.G., seeds, rocks, berries, shells, etc. JK.7. Fancy Fish - Made from a disposable plate under 17 cm in diameter as the base. JK.8. **Open Class** - Maximum 50 cm in any direction - NO LEGO

Senior Kindergarten

Prizes: \$5 - \$4 - \$3 - \$2 - \$1 Classes: SK.1. **Birthday Card for a Pet** - For a pet - Maximum 15 cm x 25 cm when folded SK.2. Painting - Fall picture - Maximum 31 cm x 46 cm SK.3. **Creature - Made from Recyclable Material** - Displayed on disposable plate under 17 cm - E.G, straw, thread spool, paper clip etc. **Tissue Box Car** SK.4. - Creatively decorated SK.5. **Repeating Pattern Using Dried Pasta** - Pasta may be coloured - Glued onto paper backing - maximum 15 cm x 46 cm SK.6. **Single Footprint Designed as Tractor** - Maximum 23 cm x 31 cm SK.7. Portrait of a Grandparent - Hand drawn - Coloured - Maximum 23 cm x 31 cm SK.8. **Open Class**

- Maximum 50 cm in any direction
- NO LEGO



"How Bees Benefit Mankind" Sponsored by Burke's Honey Ltd.

Grade One

Prizes: \$5 - \$4 - \$3 - \$2 - \$1

Classes:

1.2.

1.1. One Cupcake Decorated as an Animal - Decoration Must be Edible

- Judged on decoration only
- On disposable plate no larger than 17 cm in diameter
- Three "No Bake" Cookies
- On a paper plate no larger than 17 cm in diameter

1.3. Printing (English)

- Content provided below
- 1.4. Printing (French)
 - Content provided below

PRINTING AND WRITING

Instructions, Rules, and Text to be used.

Keep your work neat and tidy. Judging will be according to the text provided. Allow for a border of 3 cm.

For printing: The round letters should be round; vertical lines should be straight and not slanted. The letters are to be of uniform height, spaced appropriately and have proper shape.

Grades 1 - 4: To be on lined paper cut so it is no larger than 18 cm x 23 cm, **not mounted**, using a pencil. If done in class each teacher is to limit the number of entries to 5. (As per Rule 12 in Rules and Regulations.)

GRADE 1 - Using Pencil and Printing

1.3	Roses are Red	1.4	Le Printemps
	Roses are red,		Je vois un chien,
	Violets are blue,		Je vois un ami,
	Sugar is sweet,		Je vois un oiseau
	And so are you.		Dans son nid!

1.5. Cut and Paste Picture - Pets

- Using magazine pictures
- Maximum 31 cm x 46 cm
- 1.6. Decorated Styrofoam Cup
- 1.7. Sponge Stamping with Paint
 - Maximum 31 cm x 46 cm

1.8. Birthday Card

- Maximum 15 cm x 25 cm when folded
- Not computer generated
- 1.9. Animal Head Made from Paper Plate

1.10. Disposable Plate with Cut-outs Forming a Collage

- Showing a well-balanced meal
- Maximum 30 cm in diameter

1.11. Coloured Picture to Show Four Seasons

- Hand drawn
- Maximum 23 cm x 31 cm
- 1.12. A Playdough/Plasticine Animal
 - On paper plate no larger than 17 cm in diameter
- 1.13. Lunch Paper Bag Puppet

1.14. Handmade Wand

- Made from recycled material
- Maximum length 30 cm
- **1.15.** Original LEGO Creation House for a Pet Inclusion of a pet picture or toy optional

1.16. Character Education Poster - "Showing Kindness to my Pet" - Maximum 31 cm x 46 cm Sponsorship: The Spiritual Assembly of the Baha'is of Kawartha Lakes

1.17. Open Class 2-D

- Maximum 50 cm x 50 cm

1.18. Open Class 3-D

- Maximum 50 cm x 50 cm x 50 cm
- NO LEGO



"How Bees Benefit Mankind" Sponsored by Burke's Honey Ltd.

Grade Two

Prizes: \$5 - \$4 - \$3 - \$2 - \$1

Classes:

2.1. One Cupcake Decorated in Circus Theme

- Decoration must be edible
- Item judged on decoration only
- On disposable plate no larger than 17 cm in diameter

2.2. Three No Bake Squares

- On disposable plate no larger than 17 cm in diameter

2.3. Printing (English)

- Content provided below

2.4. Printing (French)

- Content provided below

PRINTING AND WRITING

Instructions, Rules, and Text to be used.

Keep your work neat and tidy. Judging will be according to the text provided. Allow for a border of 3 cm.

For printing: The round letters should be round; vertical lines should be straight and not slanted. The letters are to be of uniform height, spaced appropriately and have proper shape.

Grades 1 - 4: To be on lined paper cut so it is no larger than 18 cm x 23 cm, **not mounted**, using a pencil. If done in class each teacher is to limit the number of entries to 5. (As per Rule 12 in Rules and Regulations)

GRADE 2 - Using Pencil and Printing

2.3	What to Name a Fish	2.4	Bien Assis
	What to name a fish?		Dans un parc fleuri
	Call it what you wish;		On écoute chanter
	Sally, Kelly, James or Blair.		Et on rit
	It won't really give a care		Dans mon maillot rayé.
	Cause it's hard for it to hear		J'aime bien me baigner
	With all that water in its ear.		Pour tenter d'oublier
			La chaleur de l'été.

2.5. Cut and Paste Magazine Nature Collage

- Maximum 23 cm x 31 cm

2.6. Seed Picture

- Nature theme
- Using 4 or more varieties of seeds, glued securely
- Maximum 23 cm x 31 cm
- 2.7. Stamping with Paint or Ink to Create Scarecrow - Maximum 31 cm x 46 cm

- 2.8. Harvest Table Decoration
 - Maximum 30 cm x 30 cm x 30 cm
- 2.9. Windchime from Recycled Material - Maximum hanging length 30 cm
- 2.10. Coloured Picture Celebrating the Lindsay Exhibition - Hand drawn - maximum 23 cm x 31 cm
- 2.11. Shoe Box Diorama Canadian Animal Habitat - Using a variety of materials

2.12. Vehicle

2.16.

- Made from paper rolls & small boxes
- Maximum 31 cm x 46 cm

2.13. Animal Puppet

- Made from a clean sock
- 2.14. Decorated Fly Swatter

2.15. Robot Cereal Box

- Maximum 75 cm high x 50 cm long x 20 cm wide
- Original LEGO Creation 'A Barn'

- No kits

- Displayed on suitable base no larger than 30 cm x 30 cm
- 2.17. Character Education Poster "Showing Kindness to My Parent(s) or Guardian(s)"

- Maximum 31 cm x 46 cm

Sponsorship: The Spiritual Assembly of the Baha'is of Kawartha Lakes

2.18. Open Class 2-D

- Maximum 50 cm x 50 cm

2.19. Open Class 3-D

- Maximum 50 cm x 50 cm x 50 cm
- NO LEGO



"How Bees Benefit Mankind" Sponsored by Burke's Honey Ltd.

Grade Three

Prizes: \$5 - \$4 - \$3 - \$2 - \$1

Classes:

3.3.

- 3.1. Rice Krispie Sculpture
 - Judged on shape, taste, and edible decorations
 - On disposable plate no larger than 17 cm

3.2. Decorated Cupcake

- Edible decorations
- On disposable plate no larger than 17 cm
- Printing (English)
- Content provided below

3.4. Printing (French)

- Content provided below

PRINTING AND WRITING

Instructions, Rules, and Text to be used.

Keep your work neat and tidy. Judging will be according to the text provided. Allow for a border of 3 cm.

For printing: The round letters are to be round; vertical lines must be straight and not slanted. The letters are to be of uniform height, spaced appropriately and have proper shape.

Grades 1 - 4: To be on lined paper cut so it is no larger than 18 cm x 23 cm, **not mounted**, using a pencil. If done in class each teacher is to limit the number of entries to 5. (As per Rule 12 in Rules and Regulations)

GRADE 3 - Using Pencil and Printing

3.3	No One	3.4	Une Oie Blanche
	In this room		Une oie blanche descendait
	There's not a breeze.		Un escalier et chantait:
	No one sneezed		> Je suis seule dans la maison,
	The littlest sneeze.		Tra-la-la-li-la-la-lon
	No one wheezed		Tous les enfants sont sortis,
	The faintest wheeze.		Tra-la-la-li-la-la-li
	The door's shut tight		Je vais aller au jardin
	With a big brass handle.		Pour voir mona mi le chien.>
	Who?		
	Who blew out the candle?		

3.5. Menu for a Lunch Box

- With cut-out pictures
- On sheet no larger than 23 cm x 31 cm

3.6. Advertisement for a Lost Pet

- Maximum 23 cm x 31 cm

3.7. Felt Bookmark

3.8.

3.9.

- Drawing of Fireworks
 - Create picture of fireworks using additional materials for decoration
 - Showing pattern
 - Maximum 31 cm x 46 cm
- Torn Paper Picture
 - Autumn theme
 - Maximum 31 cm x 46 cm

3.10. A Coin Bank

- Made from plastic container
- Maximum 16 cm in diameter

3.11. Decorated Pencil Holder

- Made from recycled material

3.12. Necklace

- Made from pasta
- Decorated and coloured
- Strung on string

3.13. Original LEGO Farm Equipment

- No kits
- Displayed on suitable base no larger than 30 cm x 30 cm

3.14. Collage

- Showing difference between urban and rural community
- Maximum 31 cm x 46 cm

3.15. Drawing of Any Plant

- With parts labeled
- Maximum 31 cm x 46 cm

3.16. A Computer-Generated Book Cover

- FRONT ONLY topic: Farm animals
- Effective use of both graphics and text must be evident

3.17. Popsicle Stick Article

- Sticks and glue only
- May be coloured
- Maximum 30 cm x 30 cm x 30 cm

3.18. Boat

- Made from scrap lumber
- Maximum length 30 cm

3.19. Farm Animal

- Made from plastic water bottle base and decorated appropriately

3.20. "Model Magic" Farm Animal

- Displayed on plate no larger than 17 cm
- 3.21. 3D First Nations or Pioneer Shelter - Maximum 30 cm x 30 cm x 30 cm
- 3.22. Character Education Poster "Showing Kindness to My Grandparent(s) / Seniors in my Life" - Maximum 31 cm x 46 cm
 - Sponsorship: The Spiritual Assembly of the Baha'is of Kawartha Lakes
- 3.23. Poster Special Promoting Our Theme "A Family A*Fair" - Maximum 31 cm x 46 cm using crayons or markers. In addition to prize money, Lindenda Oracula Complete and the state of th

Lindsay's Crayola Canada will donate product items for 1st, 2nd and 3rd places

- 3.24. Open Class 2-D
 - Maximum 50 cm x 50 cm

3.25. Open Class 3-D

- Maximum 50 cm x 50 cm x 50 cm - NO LEGO

"How Bees Benefit Mankind" Sponsored by Burke's Honey Ltd.

Grade Four

Prizes: \$6 - \$5 - \$4 - \$3 - \$2

Classes:

4.1. Three Butterscotch Chip Cookies

- No purchased mixes
- On disposable plate no larger than 17 cm
- 4.2. Three Sugar Cookies
 - No purchased mixes
 - On disposable plate no larger than 17 cm

4.3. Decorated Cookie

- Using edible decorations
- No purchased mixes
- On disposable plate less than 17 cm
- 4.4. Cursive Writing (English)
 - Content provided below
- 4.5. Cursive Writing (French)
 - Content provided below

PRINTING AND WRITING

Instructions, Rules and Text to be used.

Keep your work neat and tidy. Judging will be according to the text provided. Allow for a border of 3 cm.

For Writing: The letters should be of uniform height, spaced appropriately and exhibit the proper shape and slant.

Grades 1- 4: To be on lined paper cut so it is no larger than 18 cm x 23 cm, **not mounted**, using a pencil. If done in class each teacher is to limit the number of entries to 5. (As per Rule 12 in Rules and Regulations)

GRADE 4 - Using Pencil and Cursive Writing

4.4	The Scarecrow	4.5	L'Automne
	When all the cows were sleeping		L'aube est moins claire,
	And the sun had gone to bed,		L'air moins chaud,
	Up jumped the scarecrow,		Le ciel moins pur;
	And this is what he said:		Les longs jours sont passés,
	"I'm a dingle dangle scarecrow		Les mois charmants finissent.
	With a flippy floppy hat.		Hélas!
	I can shake my hands like this,		Voici déjà les arbres qui jaunissent!
	And shake my feet like that."		L'automne est triste
			Avec sa bise et son brouillard,
			Et l'été qui s'enfuit
			Est un ami qui part.

4.6. Menu for a Canada Day BBQ

- With drawn pictures
- Maximum 23 cm x 31 cm
- 4.7. Invitation to a Fall Party
 - Maximum 13 cm x 18 cm

4.8. Pencil Sketch

- Rural theme
- Maximum size 23 cm x 31 cm

4.9. Fridge Magnet

- Made from any suitable craft material
- Maximum 10 cm x 10 cm

4.10. Hand Drawn and Coloured Picture of Canadian Provincial or Territorial Flower - Identified with Title

4.11. Any Form of Computer-Generated Artwork - Maximum 22 cm x 28 cm

4.12. Original LEGO Creation: LEX Parade Float

- No kits
- Displayed on suitable base no larger than 30 cm x 30 cm

4.13. Popsicle Stick Toy

- Sticks and glue only
- May be painted
- Maximum 30 cm x 30 cm x 30 cm

4.14. Airplane

- Made from scrap lumber
- Maximum 30 cm x 30 cm

4.15. Disney Character Puppet

- Character must be identified
- Maximum 30 cm x 30 cm x 30 cm

4.16. Farm Critter

- Using a styrofoam ball as the base

4.17. Pom Pom Picture - Flower(s)

- Using pom poms
- On bristol board
- Maximum 22 cm x 28 cm

4.18. Decorated Single Standard Clay Flowerpot

- Maximum diameter 20 cm

4.19. A Coin Bank

- Made from a metal container
- Maximum 16 cm in diameter

4.20. Decorated Treasure Box

- From recycled material
- Maximum 15 cm x 30 cm

4.21. A Percussion Musical Instrument

- Maximum 30 cm x 30 cm x 30 cm

4.22. Character Education Poster - "Showing Kindness to My Friend(s)" - Maximum 31 cm x 46 cm

Sponsorship: The Spiritual Assembly of the Baha'is of Kawartha Lakes

4.23. Poster Competition - Promoting Lindsay Exhibition In addition to prize money, Lindsay's Crayola Canada will donate product items for 1st, 2nd and 3rd places

Rules for 2022 OAAS Fairs Poster Competition

- 1. Please review the General Competition Rules document. <u>https://ontarioagsocieties.com/images/2021/General_Rules_2022.pdf</u>
- 2. Create a hand drawn poster to promote your fair. Name and date of fair must be clearly shown on poster.
- 3. Poster size: Minimum approximately 22cm X 28cm, without border, Maximum –approximately 28cm X 44cm, without border.
- 4. Each entry must be centered on a CARDSTOCK or BRISTOL BOARD backing exposing approximately a 5.5cm border on all four sides
- 5. Name of fair, district, contact person, owner of poster and complete mailing address must be clearly labelled on the back of each entry
- 6. Winning poster will compete at the District Level in October and District winner will compete at the Provincial level at Ontario Association of Agricultural Societies Convention in February.

Provincial Prize Money 1st \$25.00 - 2nd \$15.00 - 3rd \$10.00

Judging Standards

50 Overall Appearance35 Creativity and Design15 Criteria

- 4.24. Open Class 2-D
 - Maximum 50 cm x 50 cm

4.25. Open Class 3-D

- Maximum 50 cm x 50 cm x 50 cm
- NO LEGO



Sponsored by Burke's Honey Ltd.

Grade Five

Prizes: \$6 - \$5 - \$4 - \$3 - \$2

Classes:

5.2.

5.1. Three Oatmeal Raisin Cookies

- No purchased mixes
- On disposable plate no larger than 17 cm
- Three Squares of Chocolate Fudge Candy
 - No purchased mixes
 - On disposable plate no larger than 17 cm
- 5.3. Decorated Chocolate Chip Cookie
 - Judged on appearance only
 - Edible decorations
 - No purchased mixes
 - On disposable plate no larger than 17 cm
- 5.4. Cursive Writing in Pen (English) - Content provided below
- 5.5. Cursive Writing in Pen (French)
 - Content provided below

PRINTING AND WRITING

Instructions, Rules, and Text to be used.

Keep your work neat and tidy. Judging will be according to the text provided. Allow for a border of 3 cm.

For writing: The letters should be of uniform height, spaced appropriately and exhibit the proper shape and slant.

Grades 5 - 8: To be on lined paper cut so that it is no larger than 18 cm x 23 cm, **not mounted**, using a pen. If done in class each teacher is to limit the number of entries to 5. (As per Rule 12 in Rules and Regulations.)

GRADE 5 - Using Pen and Cursive Writing

5.4	What Will You Be?	5.5	Pour Ma Mère	
	They never stop asking me:		ll y a plus de fleurs	
	"What will you be?		Pour ma mère, en mon coeur,	
	A doctor, a dancer		Que dans tous les vergers;	
	A diver at sea?"		Plus de merles rieurs	
	They never stop bugging me:		Pour ma mère, en mon coeur,	
	"What will you be?"		Que dans le monde entier;	
	As if they expect me to		Et bien plus de baisers	
	Stop being me.		Pour ma mère, en mon coeur,	
			Qu'on ne pourrait en donner.	

5.6. Leaf Collection - 12 different deciduous leaves

- Identified on bristol board or other rigid board
- Must be dried or waxed
- Maximum 65 cm x 95 cm

5.7. Clown Face

- Drawn free hand and coloured with markers
- Maximum 23 cm x 31 cm

5.8. Leaf Print Design

- Using autumn colours
- Any medium
- Maximum 30 cm x 30 cm

5.9. Set of 4 Drink Coasters

- Made from any material
- Decorated in farm theme
- Secured to suitable backing not to exceed 15 cm x 46 cm
- 5.10. Poster Promoting Nut Safe School
 - Maximum 31 cm x 46 cm

5.11. Create a Computer-Generated Poster: "Anti-Bullying at School"

- Maximum 28 cm x 36 cm

5.12. Group of 4 Drawings - 4 Canadian Birds

- Using pencil crayons each picture: maximum 13 cm x 18 cm
- Mounting not to exceed 30 cm x 40 cm
- In addition to prize money,

Lindsay's Crayola Canada will donate product items for 1st, 2nd and 3rd places

5.13. Bird Feeder

- Made from wood
- Maximum 40 cm x 40 cm x 40 cm
- 5.14. Original LEGO Creation: "Midway Ride at the LEX"
 - No kits
 - Displayed on suitable base no larger than 30 cm x 30 cm

5.15. Decorated Hat

- Theme: "Celebrating Gardens"

5.16. Duct Tape Pencil Case

5.17. Shoe Box

- Decorated for Thanksgiving

5.18. Diorama

- Depicting invertebrate habitat
- Maximum 30 cm x 30 cm x 30 cm

5.19. Create an Artifact

- From an ancient civilization
- Maximum 30 cm x 30 cm x 30 cm

5.20. Character Education Poster - "Showing Kindness in My Community"

- Maximum 31 cm x 46 cm
- Sponsorship: The Spiritual Assembly of the Baha'is of Kawartha Lakes

5.21. Open Class 2-D

- Maximum 50 cm x 50 cm

5.22. Open Class 3-D

- Maximum 50 cm x 50 cm x 50 cm
- NO LEGO



"How Bees Benefit Mankind" Sponsored by Burke's Honey Ltd.

Grade Six

Prizes: \$6 - \$5 - \$4 - \$3 - \$2

Classes:

- 6.1. Three Ginger Cookies
 - No purchased mixes
 - On disposable plate no larger than 17 cm
- 6.2. Three Squares Maple Fudge Candy
 - On disposable plate no larger than 17 cm
- **6.3.** Three Plain Bran Muffins no purchased mixes On disposable plate no larger than 17 cm
- 6.4. Cursive Writing in Pen (English) - Content provided below
- 6.5. Cursive Writing in Pen (French) - Content provided below

PRINTING AND WRITING

Instructions, Rules, and Text to be used.

Keep your work neat and tidy. Judging will be according to the text provided. Allow for a border of 3 cm.

For writing: The letters should be of uniform height, spaced appropriately and exhibit the proper shape and slant.

Grades 5 - 8: To be on lined paper cut so it is no larger than 18 cm x 23 cm, **not mounted**, using a pen. If done in class each teacher is to limit the number of entries to 5. (A per Rule 12 in Rules and Regulations.)

GRADE 6 - Using Pen and Cursive Writing

6.4	Trees	6.5	Chevalure
	I think that I shall never see		J'ai un cheval qui galope
	A poem lovely as a tree.		Souple comme une antilope;
	A tree whose hungry mouth is prest		Un beau cheval qui prend l'air
	Against the sweet earth's flowing breast;		Dans mon pré imaginaire.
	A tree that looks at God all day,		Sur le chemin de l'école
	And lifts her leafy arms to pray;		Avec moi il caracolait.
	A tree that may in summer wear		Nos crinères s'enlacent
	A nest of robins in her hair;		Un trop court moment hélas!
	Upon whose bosom snow has lain;		Et quand tombent mes paupières
	Who intimately lives with rain.		Je deviens son écuyère
	Poems are made by fools like me,		Je lui dis: Allons, pleins gaz!
	But only God can make a tree.		Du coup, il devient Pégase.

6.6. Foil Pie Plate Design

- Maximum 28 cm

- 6.7. Autumn-Stained Glass Window
 - Using cellophane or tissue paper on black construction paper
 - Maximum 31 cm x 46 cm

6.8.	Four Decorated Napkin Rings for Special Occasion - Using paper towel rolls as base - Insert a napkin in each and attach all four to disposable dinner plate	
6.9.	Sponge Painting	
0.9.	- Maximum 31 cm x 46 cm	
6.10.	Computerized Poster Promoting School Club or Sports Team	
0.10.	- Must include images and words	
	- Mastinicide images and words - Maximum 22 cm x 28 cm	
6.11.		
0.11.	Photograph of Unusual Object - Mounted not to exceed 15 cm x 20 cm - No purchased picture frame	
6.12.	Create an Acrostic Poem - Computer Generated	
0.12.	•	a an hana lattara far naam
6.13.	- Theme "A Family A*Fair" - using text and graphics - must use full theme	e as base letters for poem
0.13.	Recipe Featuring Canadian Maple Syrup	
	- Displayed and decorated appropriately	
6.14.	- Must be handwritten - maximum 23 cm x 31 cm (no food) Mini Scarecrow	
0.14.		
	- Must be displayed on a freestanding base - Maximum 30 cm x 50 cm	
6.15.	Bird House	
0.15.	- Made from wood - No kits	
	- Maximum 30 cm x 30 cm x 30 cm	
6.16.	Handmade Fabric Autumn Banner	
0.10.	- Ready for hanging	
	- Maximum 45 cm x 60 cm	
6.17.	Snow Globe	
0.17.	- Depicting any theme - Glitter included	
	- Made in medium sized container no larger than 250 ml	
6.18.	Full Bodied Clown in a Colourful Costume	
0.10.	- Drawn freehand with pencil crayon	
	- Maximum 23 cm x 31 cm	
6.19.	A Warm Fuzzie	
	- Pom pom character mounted on a base no larger than 15 cm x 15 cm	
6.20.	Handmade Jewellery	
	- One item (other than bracelet)	
	- Securely attached to suitable backing no larger than 15 cm x 20 cm	
6.21.	Original LEGO Creation- "Demolition Derby"	
	- No kits	
	- Displayed on suitable base no larger than 30 cm x 30 cm	
6.22.	Character Education Poster - "Showing Kindness in My Country"	
	- Maximum 31 cm x 46 cm	
	Sponsorship: The Spiritual Assembly of the Baha'is of Kawartha Lakes	
6.23.	Group of 4 Drawings - Canadian Mammals	
	- Using pencil crayons	
	- Each picture: maximum 13 cm x 18 cm - Mounting not to exceed 30 cm	n x 40 cm
	In addition to prize money,	
	Lindsay's Crayola Canada will donate product items for 1st, 2nd and 3rd	places
6.24.	Poster - Promoting our Theme: "A Family A*Fair"	
	- Maximum 31 cm x 46 cm	
	- Black and white	Rop. Prster, Special
6.25.	Open Class 2-D	Bee Poster Special
	- Maximum 50 cm x 50 cm	
6.26.	Open Class 3-D	
	- Maximum 50 cm x 50 cm x 50 cm - NO LEGO	"How Bees Benefit Mankind"

Sponsored by Burke's Honey Ltd.

Grade Seven

Prizes: \$8 - \$6 - \$5 - \$3 - \$2

Classes:

7.1. Three Chocolate Chip Cookies

- No purchased mixes
- On disposable plate no larger than 17 cm
- Uniform shape, approx. $2 2 \frac{1}{2}$ round

Winner of this class will compete at the District Level in October.

7.2. Three Tea Biscuits

- No purchased mixes
- On disposable plate no larger than 17 cm
- 7.3. Three Popcorn Balls
 - Displayed on disposable plate no larger than 17 cm
- 7.4. Cursive Writing in Pen (English)
 - Content provided below
- 7.5. Cursive Writing in Pen (French)
 - Content provided below

PRINTING AND WRITING

Instructions, Rules, and Text to be used.

Keep your work neat and tidy. Judging will be according to the text provided. Allow for a border of 3 cm.

For writing: The letters should be of uniform height, spaced appropriately and exhibit the proper shape and slant.

Grades 5 - 8: To be on lined paper cut so it is larger than 18 cm x 23 cm, **not mounted**, using a pen. If done in class each teacher is to limit the number of entries to 5. (As per Rule 12 in Rules and Regulations.)

GRADE 7 - Using Pen and Cursive Writing

7.4	O Canada	7.5	Ô Canada!
	O Canada! Where pines and maples grow.		Ô Canada! Terre de nos aïeux,
	Great prairies spread and lordly rivers flow.		Ton front est ceint de fleurons glorieux!
	How dear to us thy broad domain,		Car ton bras sait porter l'épée
	From East to Western sea.		Il sait porter la croix!
	Thou land of hope for all who toil!		Ton histoire est une épopée
	Thou True North, strong and free!		Des plus brilliants exploits.
	God keep our land glorious and free.		Et ta valeur, de foi trempée,
	O Canada, we stand on guard for thee.		Protégera nos foyers et nos droits.
	O Canada, we stand on guard for thee.		Protégera nos foyers et nos droits.

7.6.	Photograph Celebrating Agriculture
	- Mounted not to exceed 15 cm x 20 cm
	- No purchased frame
7.7.	Video Game Cover
	- Hand drawn
	- Displayed in video game case
7.8.	Anti-Cyber Bullying Poster
	- Any medium
	- Maximum 31 cm x 46 cm
7.9.	Scrapbooking Page: Theme of Your Choice
	- Maximum 31 cm x 46 cm
7.10.	A Computerized Magazine Cover
/	- Maximum 23 cm x 31 cm
7.11.	Caricature of a Historical Canadian Politician or Athlete
7.11.	- Identified - mounted - maximum 31 cm x 46 cm
	In addition to prize money,
	Lindsay's Crayola Canada will donate product items for 1st, 2nd and 3rd places.
7.12.	Project - Made from wood
1.12.	- To be hung on the wall
	- Maximum 60 cm x 60 cm
7.13.	
7.13.	Stuffed Hobby Horse Made from Sock(s) - Stick length showing maximum of 60 cm
7.14.	Family Vacation Kit
/.14.	- Maximum 25 cm x 30 cm x 15 cm deep
7.15.	Autumn Door Decoration
7.15.	- Not to exceed 60 cm in any direction
7.16.	Soap Carving
7.10.	- Done in style of Inuit Soapstone
	- 3 dimensional from a bar of soap
	- Maximum 5 cm x 10 cm x 10 cm
7.17.	Craft
7.17.	- Made from a kit
	– Displayed on a sturdy base
	- NO LEGO
7.18.	Diorama of an Eco-System
7.10.	- Made from a shoe box
7.19.	Character Education Poster - "Showing Kindness Internationally"
7.15.	- Maximum 31 cm x 46 cm
	Sponsorship: The Spiritual Assembly of the Baha'is of Kawartha Lakes
7.20.	Hand Made Kite
1.20.	- Maximum size 60 cm X 60 cm excluding tail
7.21.	
1.21.	Open Class 2-D - Maximum 50 cm x 50 cm
7.22.	Open Class 3-D
1.22.	- Maximum 50 cm x 50 cm x 50 cm - NO LEGO

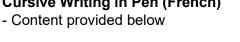
"How Bees Benefit Mankind" Sponsored by Burke's Honey Ltd.

Grade Eight

Prizes: \$8 - \$6 - \$5 - \$3 - \$2

Classes:

- 8.1. **Decorated Cake or Cake Form**
 - Celebrating Agriculture
 - Base size no larger than 30 cm
- 8.2. 3 Squares of a Fudge Other than Maple or Chocolate (named)
 - No purchased mixes
 - On disposable plate no larger than 17 cm
- **3 Brownies** 8.3.
 - No purchased mixes
 - n disposable plate no larger than 17 cm
- **Cursive Writing in Pen (English)** 8.4.
 - Content provided below
- 8.5. **Cursive Writing in Pen (French)**



PRINTING AND WRITING

Instructions, Rules, and Text to be used.

Keep your work neat and tidy. Judging will be according to the text provided. Allow for a border of 3 cm. See #7 of Rules & Regulations Section.

For writing: The letters are to be of uniform height, spaced appropriately and exhibit the proper shape and slant.

Grades 5-8: To be on lined paper cut so it is no larger than 18 cm x 23 cm, not mounted, using a pencil. If done in class each teacher is to limit the number of entries to 5. (As per Rule 12 in Rules and Regulations)

GRADE 8 - Using Pen and Cursive Writing

8.4 The Maple Leaf Forever 8.5 Toujours, La feuille d'Erable O, land of blue unending skies, Sur mers sauvages ou glaciers durs. Mountains strong and sparkling snow, Tant d'héros se sont suivis, A scent of freedom in the wind, En conquérant la peur, le froid. O'er the emerald fields below. Et les tempêtes de leurs vies. To thee we brought our hopes, our dreams, Et tant de braves, rouges ou blancs, For thee we stand together, Reposent ici ensemble, Our land of peace, where proudly flies, De noble sang, de tant de neige, The Maple Leaf forever. Est née la feuille d'érable. Long may it wave, and grace our own, Sur nos montagnes, dans nos prairies, Blue skies and stormy weather, À travers temps et sable, Within my heart, above my home, Aimons toujours la fleur de lys, Toujours, la feuille d'érable. The Maple Leaf forever!



8.6. Photograph of Hand(s)

- Mounted
- Not to exceed 15 cm x 20 cm
- No frame
- 8.7. Poster Promoting a Midway Game
 - Maximum 31 cm x 46 cm
- 8.8. Poster Promoting our Theme "A Family A*Fair" - Maximum 31 cm x 46 cm
- 8.9. A Computerized Home Page Website Design
- 8.10. Build a Model of an Alternate Energy Source
 - Maximum 40 cm x 40 cm x 40 cm
- 8.11. Sketch of Canadian Wildlife
 - Maximum 31 cm x 46 cm including mounting

8.12. Design a Cover - Junior Arts and Crafts 2023 Prize Book

- Black on White
- BOLD pen or marker (black) 22 cm x 28 cm
- Create the graphic only and leave room for the title to be added later.
- Note: First place entry to become the property of the Lindsay Exhibition.
- In addition to prize money,

Lindsay's Crayola Canada will donate product items for 1st, 2nd, and 3rd place.

8.13. Woodworking Project

- Maximum base 30 cm x 30 cm
- 8.14. Decorated T-Shirt
 - Celebrating Agriculture
- 8.15. Babysitter's Entertainment Kit
 - Pre-schoolers
 - Maximum 35 cm x 35 cm x 35 cm

8.16. Friendship Bracelet

- Securely attached to appropriate backing no larger than 15 cm x 20 cm

- 8.17. Article For a Desk
 - Made from recycled material

8.18. Handmade Candle

8.19. Create Design Using First Name Only

- Designed on paper
- Maximum 31 cm x 46 cm

8.20. Character Education Poetry - "Showing Respect to Planet Earth"

- Maximum 31 cm x 46 cm

Sponsorship: The Spiritual Assembly of the Baha'is of Kawartha Lakes

8.21. Poster Promoting the Lindsay Exhibition

Rules for 2022 OAAS Fairs Poster Competition

- 1. Please review the General Competition Rules document. <u>https://ontarioagsocieties.com/images/2021/General Rules 2022.pdf</u>
- 2. Create a hand drawn poster to promote your fair. Name and date of fair must be clearly shown on poster.
- 3. Poster size: Minimum approximately 22 cm X 28 cm, without border, Maximum – approximately 28 cm X 44 cm, without border.
- 4. Each entry must be centered on a CARDSTOCK or BRISTOL BOARD backing exposing approximately a 5.5 cm border on all four sides
- 5. Name of fair, district, contact person, owner of poster and complete mailing address must be clearly labelled on the back of each entry
- 6. Winning poster will complete at the District Level in October and District winner will compete at the Provincial level at Ontario Association of Agricultural Societies Convention in February.

Provincial Prize Money 1st \$25.00 - 2nd \$15.00 - 3rd \$10.00

Judging Standards

50 Overall Appearance35 Creativity and Design15 Criteria

8.22. Open Class 2-D

- Maximum 50 cm x 50 cm

8.23. Open Class 3-D

- Maximum 50 cm x 50 cm x 50 cm

- NO LEGO



"How Bees Benefit Mankind" Sponsored by Burke's Honey Ltd.

SECONDARY SCHOOL CLASSES: Junior Grades (9/10)

Prizes: \$8 - \$6 - \$5 - \$3 - \$2

Classes:

JR.01.	Homemade Tart, Pie, or Other Pastry
	- Topping optional - no purchased mixes
	- Display on disposable plate no larger than 17 cm
JR.02.	Three Slices Banana Loaf
	- Displayed on disposable plate no larger than 17 cm
JR.03.	Apple Crisp
	- On disposable plate no larger than 17 cm
JR.04.	Three Pieces of Carrot Cake with Cream Cheese Icing
	- No purchased mixes
	- On disposable plate no larger than 17cm
JR.05.	Three Muffins
	- No purchased mixes Ξ CON
JR.06.	Three Squares - any variety
	- No purchased mixes
	 On disposable plate no larger than 17 cm Three Squares - any variety No purchased mixes On disposable plate no larger than 17 cm
JR.07.	Three Photos of Animals at Work
••••••	- Mounting not to exceed 22 cm x 45 cm with no frame
JR.08.	Black and White Photograph
	- Any subject
	- Mounting not to exceed 22 cm x 28 cm - no frame
JR.09.	Pencil Drawing
	- Any subject
	- Maximum 45 cm x 60 cm
JR.10.	Painting
	- Any subject
	- Maximum 45 cm x 60 cm
JR.11.	Computer Generated Graphic
	- Agriculture Related
	- Maximum 22 cm x 28 cm
JR.12.	Computer Generated Poster - Promoting Our Theme "A Family A*Fair"
	- Maximum 22 cm x 35 cm
JR.13.	Handmade Garden Sign
	- Maximum 45 cm x 45 cm not including stake
JR.14.	Handmade Jewellery
	- Securely attached to appropriate backing no larger than 15 cm x 20 cm
JR.15.	Woodworking Project
	- Under 100 cm in any direction
JR.16.	Craft Item
	- Using a hubcap as the base
JR.17.	Poetry "International Peace" - Maximum 32 Lines
	- Handwritten or computer printed
	Sponsorship: The Spiritual Assembly of the Baha'is of Kawartha Lakes
JR.18.	Poster - "International Peace"
	- Maximum 31 cm x 46 cm
	Sponsorship: The Spiritual Assembly of the Baha'is of Kawartha Lakes
	· · · · · ·



JR.19. Sculpture

- 3-dimensional form
- Any medium

- Maximum 60 cm x 60 cm x 60 cm

JR.20. Pen & Ink Drawing

- Any subject - maximum 45 cm x 60 cm

JR.21. Poster - Promoting the Lindsay Exhibition

Rules for 2022 OAAS Fairs Poster Competition

- 1. Please review the General Competition Rules document. <u>https://ontarioagsocieties.com/images/2021/General_Rules_2022.pdf</u>
- 2. Create a hand drawn poster to promote your fair Name and date of fair must be clearly shown on poster.
- 3. Poster size: Minimum approximately 22 cm X 28 cm, without border

Maximum - approximately 28 cm X 44 cm, without border

- 4. Each entry must be centered on a CARDSTOCK or BRISTOL BOARD backing exposing approximately a 5.5 cm border on all four sides.
- 5. Name of fair, district, contact person, owner of poster and complete mailing address must be clearly labelled on the back of each entry.
- 6. Winning poster will complete at the District Level in October and District winner will compete at the Provincial level at Ontario Association of Agricultural Societies (OAAS) Convention in February.

Provincial Prize Money - 1st \$25.00 - 2nd \$15.00 - 3rd \$10.00

Judging Standard

50 Overall Appearance35 Creativity and Design15 Criteria

JR.22. Open Class 2-D

- Maximum 50 cm X 50 cm

JR.23. Open Class 3-D

- Maximum 50 cm X 50 cm x 50 cm

- NO LEGO



Class details on page 40

All entries to be hand done unless specified as "Computer-Generated"

SECONDARY SCHOOL CLASSES: Senior Grades (11/12)

Prizes: \$8 - \$6 - \$5 - \$3 - \$2 Classes: SR.01. Homemade Tart, Pie, or Other Pastry - Topping optional - No purchased mixes - Display on disposable plate no larger than 17 cm **Three Slices Banana Loaf** SR.02. - Displayed on disposable plate no larger than 17 cm SR.03. Apple Crisp - On disposable plate no larger than 17 cm Three Pieces of Carrot Cake with Cream Cheese Icing SR.04. - No purchased mixes - On disposable plate no larger than 17 cm **Three Muffins** SR.05. - No purchased mixes - On disposable plate no larger than 17 cm **Three Squares - any variety** SR.06. - No purchased mixes - On disposable plate no larger than 17 cm SR.07. **Three Photos of Animals at Work** - Mounting not to exceed 22 cm x 45 cm with no frame SR.08. **Black and White Photograph** - Any subject - Mounting not to exceed 22 cm x 28 cm AME COMPETIES LOOK AT PAGE 41 FOR DETAILS - No frame SR.09. Pencil Drawing - Any subject - Maximum 45 cm x 60 cm SR.10. Painting - Any subject - Maximum 45 cm x 60 cm SR.11. **Computer Generated Graphic** - Agriculture Related - Maximum 22 cm x 28 cm SR.12. Computer Generated Poster - Promoting "A Family A*Fair" - Maximum 22 cm x 35 cm SR.13. Handmade Garden Sign - Maximum 45 cm x 45 cm not including stake SR.14. Handmade Jewellery - Securely attached to appropriate backing no larger than 15 cm x 20 cm **Woodworking Project** SR.15. - Under 100 cm in any direction SR.16. Craft Item - Using a hubcap as the base

SR.17. Poetry "International Peace" - Maximum 32 Lines Handwritten or computer printed Sponsorship: The Spiritual Assembly of the Baha'is of Kawartha Lakes SR.18. Poster - "International Peace" Maximum 24 areas 40 areas

- Maximum 31 cm x 46 cm

Sponsorship: The Spiritual Assembly of the Baha'is of Kawartha Lakes

SR.19. Sculpture

SR.20.

- 3-dimensional form
- Any medium
- Maximum 60 cm x 60 cm x 60 cm
- Pen & Ink Drawing
- Any subject
- Maximum 45 cm x 60 cm

SR.21. Poster - Promoting the Lindsay Exhibition

Rules for 2022 OAAS Fairs Poster Competition

- 1. Please review the General Competition Rules document. <u>https://ontarioagsocieties.com/images/2021/General_Rules_2022.pdf</u>
- 2. Create a hand drawn poster to promote your fair Name and date of fair must be clearly shown on poster.
- 3. Poster size: Minimum approximately 22 cm X 28 cm, without border Maximum approximately 28 cm X 44 cm, without border
- 4. Each entry must be centered on a CARDSTOCK or BRISTOL BOARD backing exposing approximately a 5.5 cm border on all four sides.
- 5. Name of fair, district, contact person, owner of poster and complete mailing address must be clearly labelled on the back of each entry.
- 6. Winning poster will complete at the District Level in October and District winner will compete at the Provincial level at Ontario Association of Agricultural Societies Convention in February.

Provincial Prize Money - 1st \$25.00 - 2nd \$15.00 - 3rd \$10.00

Judging Standard

- 50 Overall Appearance35 Creativity and Design15 Criteria
- SR.22. Open Class 2-D
 - Maximum 50 cm X 50 cm

SR.23. Open Class 3-D

- Maximum 50 cm X 50 cm x 50 cm - NO LEGO



Sponsored by Burke's Honey Ltd.

JUNIOR HORTICULTURE DEPARTMENT



HORTICULTURE COMMITTEE: Chairperson: Evelyn Chambers; Amy-Jo Archer, Candace Buckley, Bev Fisher, Mary Hughes, Kim Teatro

IMPORTANT NOTES

- Entry tags must be clearly printed including full name and school name
- Care must be taken to follow directions in each class as to "variety", "size", "number of blooms", or other specifications; otherwise, the exhibit will be disqualified
- Arrangements and collections should have some foliage attached
- Flowers must be exhibited in containers, with the neck of the container suitable for the arrangement
- Stems should be a reasonable length
- All materials must be alive or dried as specified with no artificial materials
- All specimens must be grown by the exhibitor unless otherwise stated
- Each exhibit must be securely tagged
- Open to all grades

Prizes: \$5 - \$4 - \$3 - \$2 - \$2

Classes:

97.1.	Marigolds - Small Double - 3 blooms - Bloom dimension over 2 cm, up to 5 cm
97.2.	Marigolds
	- Medium Double - 3 blooms - Bloom dimensions over 5 cm, up to 10 cm
97.3.	Pompom Zinnias
	- 3 blooms, any colour(s)
97.4.	Large Zinnias
	- 3 blooms, any colour(s)
97.5.	Asters
	- 3 blooms, any colour(s)
97.6.	Cosmos
	- 5 stems, any colour(s)
97.7.	Gladioli
	- 3 spikes, any colour(s) - Bottom floret should be within 6" of top of container
97.8.	Dahlias
	- 3 blooms, any colour(s)
97.9.	Sedum
	- 3 stalks
97.10.	Collection of Annuals
	- At least 3 species - Not to include flowers grown from bulbs, corms or tubers. Quality and arrangement considered 50 - 50 - Any foliage may be included.

97.11.	Mixed Arrangements of Perennials
	- Quality and arrangement considered 50 - 50 - Any foliage may be included.
97.12.	Themed Flower Arrangement - "A Family A*Fair"
	- Not more than 30 cm high
97.13.	Geranium
	- Container grown - One plant with bloom, grown by exhibitor - Not more than 45 cm high
97.14.	Arrangement of Flowers in Hollowed Ornamental Miniature Pumpkin
	- Under 10 cm high
97.15.	Any Potted Plant Grown for Foliage
	- Grown by exhibitor, must be named, maximum of 15 cm pot
97.16.	Petunias
	- Any colour(s), in a container not more than 12.5 cm across and 15 cm deep
97.17.	Cactus
-	- 1 specimen
97.18.	Hosta Leaves
	- 3 leaves
97.19.	Three Stems of Any One Annual Not Listed
	- Named
97.20.	Fall Arrangement
	- In gourd/squash container with liner - Container not to exceed 15 cm in diameter
97.21.	Sunflower Head
	- Under 25 cm - Decorated with only vegetable materials
97.22.	Sunflower Head
	- 25 cm or greater - Decorated with only vegetable materials
97.23.	Design Using Plant Material
	- Create a design of your choice on a piece of paper no larger than 22 cm x 28 cm
	- Using only plant materials
97.24.	Dusty Trail with Wildflowers
	- Arranged in a boot
97.25.	Old Yeller
	- An arrangement of yellow flowers - 3 different varieties

Horticulture Special

The LEX will award a special prize of \$5 for the greatest number of points earned by an exhibitor in

Division 97, classes 1 - 25.

Lindsay Exhibition Junior Horticulture Championship

The LEX will award a Perpetual Plaque to the school with the most points in Horticulture. Plaque to be retained by the winning school until September 1st of the following year.

JUNIOR AG PRODUCTS DEPARTMENT



AG PRODUCTS COMMITTEE: Chairperson: Lisa Bowen; Suzanne Barker, Bradley Bowen, Larry Bowen, Tracey McFarlane, Jim McKechnie, Audrey Quibell, Jack Kyle, Candace Buckley, Sherry Sutcliffe

IMPORTANT NOTES

1. Care must be taken to follow directions in each class as to Variety, Size, Number of Specimens or other specifications: otherwise, the exhibit will be disqualified

- 2. ROOT VEGETABLES dirt should be removed but vegetables should NOT be scrubbed
- 3. All specimens must be grown by the exhibitor
- 4. Each exhibit must be securely tagged
- 5. To be exhibited on sturdy paper plates

6. When making entries use 4 digits - the first two are the DIVISION number, the second two are the CLASS number. For example: Junior Vegetables - Cabbage - Green is 9805. See example on inside front cover.

Junior Vegetables - Division 98

Prizes: \$5 - \$4 - \$3 - \$2 - \$2

Classes:

9801.	Round Beets
	- Submit 5 - Any table variety, tops removed to approximately 2.5 cm
9802.	Pickling Beets
	 Submit 5 - Tops removed to approximately 2.5 cm
9803.	Long Beets
	- Submit 5 - Any table variety, tops removed to approximately 2.5 cm
9804.	Green or Yellow Beans
	- Submit 5
9805.	Green Cabbage
	- Submit 1 head - Any variety, wrapper leaves on
9806.	Red Cabbage
	- Submit 5 - Wrapper leaves on
9807.	Chantenay Carrots
	 Submit 5 - Tops removed to 2.5 cm, tapered, sharp end
9808.	Nantes Carrots
	 Submit 5 - Tops removed to 2.5 cm, straight side, blunt end
9809.	Parsnips
	- Submit 5 - Tops removed to 2.5 cm
9810.	Table Cucumbers
	- Submit 2
9811.	Pickling Cucumbers
	- Submit 5

9812.	Spanish Onions
	- Submit 3 - Loose skin removed but NOT peeled - Tops removed to approximately 2.5 cm
9813.	Cooking Onions
	- Submit 3 - Loose skin removed but NOT peeled - Tops removed to approximately 2.5 cm
9814.	Pickling Onions
	- 1 bunch of not less than 5 - Loose skin removed but NOT peeled
	- Tops removed to approximately 2.5 cm
9815.	White Potatoes
	- Submit 5 - Any variety, named
9816.	Red Potatoes
	- Submit 5 - Any variety, named
9817.	Sweet Potatoes
	- Submit 5
9818.	Potatoes
	- Submit 5 - Any other variety, named
9819.	Pie Pumpkin
	- Submit 1 - Under 30 cm in diameter
9820.	Jack-O-Lantern Type Pumpkin
	- Submit 1 - Not carved - Oblong (not round)
9821.	Field Type Pumpkin
	- Submit 1 - Round
9822.	Pepper Squash
	- Submit 1
9823.	Butternut Squash
	- Submit 1
9824.	Buttercup Squash
	- Submit 1
9825.	Hubbard Squash
	- Submit 1 - Any variety
9826.	Spaghetti Squash
	- Submit 1
9827.	Open Class - Squash
	- Submit 1 - Any other variety not listed above, named
9828.	Sweet Corn
	- Submit 5 cobs - Half husked - Any variety, named
9829.	Red or Orange Tomatoes
0000	- Submit 5 - Table variety - Stems on
9830.	Green or Yellow Tomatoes
0004	- Submit 5 - Table variety - Stems on
9831.	Cherry Tomatoes
0000	- Submit 10 - Stems on
9832.	Green Zucchini
0022	- Submit 2 - Maximum 30 cm long
9833.	Yellow Zucchini
	- Submit 2 - Maximum 30 cm long

Crazy Veggies - Division 99

Articles for competition in these classes must be entered under the sponsorship of the school that the student attends and must be entered through a teacher at the school. Those students not registered in a public or separate school system may register through the Exhibition Office.

When making entries use 4 digits – the first two are the DIVISION number, the second two are the CLASS number. For example: Crazy Veggies – Ugliest Potato is 9910.


Prizes: \$5 - \$4 - \$3 - \$2 - \$2

Classes 9901 - 9909 - entries must be natural, using no costume or modification

- 9901. Puniest Pumpkin
 - Pumpkins only, must be orange No squash or gourds
- 9902. Weirdest Tomato
- 9903. Conjoined Twin Vegetable - Grown above the ground
- 9904. Alphabet Bean Natural Shape
- 9905. Homeliest Potato
- 9906. Cutest Cuke
- 9907. Craziest Carrot
- 9908. Corniest Corn Character
- 9909. Block Head
 - Squarest vegetable, any vegetable

Classes 9910 - 9914 - Costumes or other added features are allowed.

- 9910. Ugliest Potato
- 9911. Conjoined Twin Vegetable Grown Below the Ground
- 9912. Scariest Carrot
- 9913. Adorable Cuke
- 9914. Clowniest Corn





9915. Poster Special - How Bees Benefit Mankind Divided into 4 divisions, ribbons 1st to 3rd in each Sponsorship: Burke's Honey Ltd.

Burke's Honey Ltd. Omemee have very generously donated prize money for this class.


The posters will be judged in 4 categories:

- Kindergarten Grade 3 1st: \$3, 2nd: \$2, 3rd: \$1
- Grade 4-6 1st: \$5, 2nd: \$3, 3rd: \$2
- Grade 7-9 1st: \$7, 2nd: \$5, 3rd: \$3
- Grade 10-12 1st: \$9, 2nd: \$6, 3rd: \$4

NOTE: Poster must illustrate a benefit (or benefits) to mankind and will be judged on originality of ideas as well as quality of the art. Posters that do not describe or show a benefit will not be eligible for prize money.

Benefits of Bees: Bees are necessary to cross pollinate many plants. Without cross pollination, we would be unable to produce large crops of fruit (apples, pears, peaches, cherries, strawberries, raspberries, cranberries, blueberries etc.) Bees also cross pollinate many farm crops and greatly increase their yield (clover, canola, soybeans, etc.). Many home garden vegetables also depend on bees for pollination (beans, cucumbers, pumpkins, squash, currants, melons, etc.). Although honeybees are mainly kept for the honey and wax they produce, their chief benefit to us is pollination. Many wild bees also pollinate our crops (bumblebees, leaf cutter bees, etc.). Honeybees are used to gather pollen for food and propolis (a resinous substance from plants) which is used by bees to seal up cracks, etc., in their home. Propolis is used by humans for medicinal purposes. Bee sting venom is also used for medicinal purposes.

Entries for this class are to be taken to the Commonwell Exhibition Building on Tuesday, September 20 by 7:45 pm. Judging begins at 8:00 pm.





- The competition is open to any student enrolled in grades eight or nine in September 2022 and is between the ages of 13 & 15 on September 1st, 2022. Contestants must live or attend school within Kawartha Lakes.
- 2. Once the Ambassador is selected, their duties will commence immediately.
- 3. The Ambassador will be required to attend the Lindsay Exhibition September 17th, 18th, 21st, 22nd, 23rd, 24th, 25th. The Ambassador must be available for additional duties and appearances during the 12-month term following the LEX. Contestants are asked to disclose any prior commitments and scheduling conflicts to the Ambassador Committee <u>prior</u> to the commencement of the competition. Scheduling conflicts include work, school, or personal plans (i.e.travel plans).
- 4. Contestants will be judged in interviews and on stage considering the following:
 - a. Good character, poise, personality, and charm
 - b. Ability to join in and contribute to general conversation. Any of the following qualifications will be considered in this area:
 - 1. General knowledge of the Lindsay Exhibition and surrounding area
 - 2. General information about current affairs (local and abroad)
 - 3. Any involvement in 4-H, School Clubs, Junior Farmers, fair related activities, arts, hobbies, music, drama, dancing, sports, and/or leadership
- 4. Interviews will be held on Saturday, September 17, at 8:00 am. The public competition will be held on Saturday, September 17, 2022, at 9:00 am at the LEX Pavilion Stage. Contestants will be contacted in advance to confirm interview time and location. The deadline to enter is Wednesday, September 14, 2022.
- Each contestant will be expected to give a short, prepared speech (approximately 3-5 minutes) on the topic of this year's LEX theme: "A Family A*Fair". Each contestant must provide the Ambassador Committee with a written copy of their speech.
- 6. There will be a chaperone arranged to assist the Ambassador at specific times during the Fair. The role of the chaperone will be to escort the Ambassador to various functions. A chaperone will always accompany the Ambassador during official duties and appearances.
- 7. While on duty, The Ambassador, is expected to be dressed appropriately. Business casual attire such as dresses, slacks, sweaters, dress shirts, suits, and skirts are considered appropriate. No blue jeans or shorts are allowed. Appropriate footwear for walking and standing for long periods is considered essential. The Ambassador shall only wear their tiara/medallion and/or sash while on duty. Once off-duty, these items must be returned to the LEX office or the chaperone.

Entry forms available online at lindsayex.com or at the LEX office



- The competition is open to anyone who will be 17 years of age on or before the second Monday in August and not have reached their 24th birthday on Labour Day. Contestants must live within Kawartha Lakes.
- 2. Once the Ambassador is selected, their duties will commence immediately.
- 3. The Ambassador will be required to attend the Lindsay Exhibition September 17th, 18th, 21st, 22nd, 23rd, 24th, 25th. The Ambassador must be available for additional duties and appearances during the 12-month term following the LEX. Contestants are asked to disclose any prior commitments and scheduling conflicts to the Ambassador Committee <u>prior</u> to the commencement of the competition. Scheduling conflicts include work, school, or personal plans (i.e.travel plans).
- 4. Contestants must be able to meet the demands of the role until completion of their reign in September of the following year. In the event the Ambassador cannot complete their term, the 1st runner up will take over the role and carry out the Ambassador duties for the remainder of the term.
- 5. Judges will consider:
 - a. Good character, poise, personality, and charm
 - b. Ability to join in and contribute to general conversation. Any of the following qualifications will be considered in this area:
 - 1. General knowledge of the Lindsay Exhibition and surrounding area
 - 2. General information about current affairs (local and abroad)
 - 3. Any involvement in 4-H, School Clubs, Junior Farmers, fair related activities, arts, hobbies, music, drama, dancing, sports, and/or leadership
- Interviews will be held on Saturday, September 17, at 8:00 am. The public competition will be held on Saturday, September 17, 2022, at 9:00 am at the LEX Pavilion Stage. Contestants will be contacted in advance to confirm interview time and location. The deadline to enter is Wednesday, September 14, 2022.
- Each contestant will be expected to give a short, prepared speech (approximately 3-5 minutes) on the topic of this year's LEX theme: "A Family A*Fair". Each contestant must provide the Ambassador Committee with a written copy of their speech.
- 8. There will be a chaperone arranged to assist the Ambassador at specific times during the Fair. The role of the chaperone will be to escort the Ambassador to various functions. A chaperone will always accompany the Ambassador during official duties and appearances.
- 9. While on duty, The Ambassador, is expected to be dressed appropriately. Business casual attire such as dresses, slacks, sweaters, dress shirts, suits, and skirts are considered appropriate. No blue jeans or shorts are allowed. Appropriate footwear for walking and standing for long periods is considered essential. The Ambassador shall only wear their tiara/medallion and/or sash while on duty. Once off-duty, these items must be returned to the LEX office or the chaperone.
- 10. The Ambassador of the Fair will be asked to represent the Exhibition at various functions throughout the year including the Ontario Association of Agricultural Societies (OAAS) Convention in February.

Children's Rabbit Show

Organized by the Poultry Committee

Chairperson: Leanne Ashton; Gord Watts, Brad Ashton, Adam Burdeyney, Allison Day, Maria Johns, Garry Kennedy, Gary Cockerell, Kelly Thompson, Keegan Love, Isaac Breadner, Kim Fabiano.

Saturday, September 24, 2022, at 10:00 am in the Poultry Barn

Entries must be pre-registered:

- Submit entries to the LEX office in-person, over the phone (705) 324-5551, via fax (705) 324-8111, or online at <u>www.assistexpo.ca/lindsayex</u>
- Indicate the number of rabbits which are coming & which classes are being entered
- Rabbits will be judged on Saturday and will be kept on display in the Poultry Barn until Sunday.

Important Information:

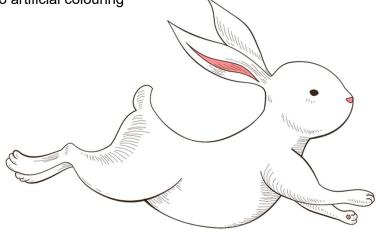
- Limit 1 class per rabbit
- NO ENTRY FEE
- Rabbits need to be brought to the Poultry Barn before 10:00 am on Saturday, September 24
- Rabbits can be picked up between 4:00 pm and 6:00 pm on Sunday, September 25

Prizes:

• Ribbons and prize money will be awarded to each participant

Classes:

- 1. Best Dressed Rabbit
- naturally coloured, no artificial colouring
- 2. Biggest Rabbit
- 3. Rabbit with the Largest Ears
- 4. Most Colourful Rabbit
 - naturally coloured, no artificial colouring




LOOKING FOR THE YOUTH HOMECRAFT CLASSES?

See the Homecraft, Horticulture, Ag Product Prize Book **DIVISION 80**

GET YOUR COMMUNITY INVOLVEMENT HOURS AT THE LEX!

Contact the LEX office for more information





VISIT THE RCMP MUSICAL RIDE AT THE LINDSAY EXHIBITION SEPTEMBER 24 & 25!



Royal Canadian Gendarmerie royale Mounted Police du Canada Canadä



MEMORIES MADE HERE

School Lists

Submitted to the Lindsay Exhibition Office by 5:00 pm on September 14, 2022

Junior Arts Exhibits

Delivered to the Commonwell Building between 3:00 pm - 8:00 pm on Monday, September 19, 2022

Flowers, Vegetables, and Farm Produce

Delivered to the Commonwell Building between 3:00 pm - 7:45 pm on Tuesday, September 20, 2022

School Displays

To be set up between 4:00 pm - 7:00 pm Tuesday, September 20, 2022.

PLEASE NOTE

Exhibits are to be picked up Monday, September 26, 2022 10:00 am - 7:00 pm

Due to space restrictions, we will dispose of unclaimed exhibits after 4:00 pm on Tuesday, September 27, 2022.